

VZC Democratic Party Forms & Training 2024 Overview



https://www.vanzandtcountydemocrats.com/elections



https://www.vanzandtcountydemocrats.com/election-workers



https://www.txdem.co/vopro-resources

Democratic Primary Election Forms

Before Polls Open	
D Judge	Begin filling out Statement of Compensation and Oaths Form
	Begin filling out Verity Reconciliation Log
	Fill out Main Envelope - White
	Keep Main Envelope, Verity Reconciliation Log, Printer Ballot Control,
	Scanner/Ballot Counter, & Verity DUO initial tapes, device report paper tapes
	together at your poll location.
	Fill out Envelope 2 - Yellow
Scan :=	Keep Envelope 2, Statement of Compensation & Oath, Oath of Assistance,
Scanner/Ballot	Oath of Interpreter, Ballot Box Seal Log, & Ballot & Seal Certificate – Scan,
Counter	Print, and Duo Standalone together at your poll location.
Print := Printer	Verify Scan, Print, and Duo Serial Numbers match Ballot & Seal Certificate .
Ballot Control	Initial each entry.
	Verify Seal Numbers on vDrive Scan, Print, DUO match Ballot & Seal
Duo Standalone :=	Certificate. Initial each entry.
ADA device	
	Verify Ballot Box seals match Ballot Box & Seal Log entries. Initial each entry.
	Locate Nickies of Total Niveshou of Vetous and attack to outvened door of well
	Locate Notice of Total Number of Voters, and attach to entrance door of poll location.
Optional	Fill out Envelope 3 – Pink – This is your envelope to keep with a bottom copy of
Ορτισπαι	the Statement of Compensation
	Locate Democratic Party County Convention notices and set a stack of them
	next to the ballot printer.
	Locate White Envelope Provisional Ballots, List of Provisional Voters Log,
	Provisional Ballot Envelopes, and Provisional Notice to Voters forms 9-1 & 9-2
	Locate Gold Envelope Spoiled Ballots, Register of Spoiled Ballots, Spoiled
	Ballot Log
	Locate Gold Envelope Canceled Ballots, Register of Surrendered Ballots by
	Mail, Request to Cancel Ballot By Mail forms
	Sign beginning count tapes for the Verity DUO, Scanner/Ballot Counter, and
	Ballot (printer) Control. Democratic and Primary Judges sign the tapes.
	Put signed tapes, device report tapes into Main Envelope
Shared with R Judge	Assist with poll location set-up – same as a general election
After Polls Open	
D Judge	Update Number of Democratic voters on Notice of Total Number of Voters at
	times specified on form
If Needed – this is to	Fill out Gold Envelope Spoiled Ballots if there are any spoiled Democratic
save paper, don't fill	ballots
it out until it is	
needed	

	Keep Gold Envelope, spoiled ballots, Register of Spoiled Ballots, Spoiled
	Ballot Log, Poll Pad tickets for voters who switched from Democratic to
If Needed – this is to	Republican ballots together at your poll location. Fill out White Envelope Provisional Ballots if there are any provisional
save paper, don't fill	Democratic ballots
it out until it is	Democratic banots
needed	
	For each Democratic Party provisional voter, have the voter complete Affidavit
	of Provisional Voter. This is on the green provisional envelope.
	For each Democratic Party provisional voter, fill out "To Be Completed by
	Election Judge", date, and sign. This is on the green provisional envelope.
	Keep White Envelope Provisional Ballots, List of Provisional Voters Log,
	completed green Provisional Ballot Envelopes , and Receipt from Ballot Print
	Control unit, signed by voter, together at your poll location.
	Keep Notice to Provisional Voter (Form 9-1) and Notice to Provision Voter
	with Unacceptable Id (Form 9-2) with the unused provisional affidavit
If Needed – this is to	envelopes Fill out Gold Envelope Canceled Ballots if there are any canceled Democratic
save paper, don't fill	ballots
it out until it is	banots
needed	
	Keep Gold Envelope, Canceled Vote by Mail (VBM) ballots, Canceled VBM
	Requests, Register of Surrendered Ballots by Mail, Poll Pad tickets for voters
	who switched from Democratic to Republican ballots together at the poll
	location.
If Needed – this is to	Fill out Oath of Assistance Form if there are any Democratic Party voters
save paper, don't fill	requiring assistance. Keep Oath of Assistance Form with Envelope 2 – Yellow
it out until it is	
needed	Fill out Oath of Interpreter Form if there are any Democratic Party voters
	requiring assistance. Keep Oath of Interpreter Form with Envelope 2 - Yellow
Charad with D. Indee	Envelope 4 Grey will be used by the Depublican ludge. It contains forms and
Shared with R Judge	Envelope 4 Grey will be used by the Republican Judge. It contains forms such as Statements of Residence that are completed before we know if someone
	wants a D or R ballot.
Shared with R Judge	Statements of Residence
Shared with R Judge	Registration Omissions List
Shared with R Judge	Gold Envelope Reasonable Impediment Declarations Envelope will be used by
Indian in it is a dage	the Republican Judge. It contains form that is completed before we know if
	someone wants a D or R ballot.
Shared with R Judge	Reasonable Impediment Declaration
After Polls Close	
D Judge	Sign Scanner/Ballot Counter, Printer Ballot Control, and Verity Duo tapes for
	Democratic Party.
	Put Printer Ballot Control count and Verity Duo tape in Main Envelope.
	The SIGNED Scanner/Ballot Counter tape is left with the Scanner/Ballot
	Counter – DO NOT REMOVE.

	Complete Ballot & Seal Certificate with Number of Ballots Cast (SCAN): This
	number comes from the Scanner/Ballot Counter paper tape. Log total ballots
	cast, Republican ballots cast, Democratic Party ballots cast.
There are not	Prepare Scanner/Ballot Counter for transport. Add a Seal to the handle.
separate seals for	At the top of the Ballot Box Seal Log , enter the Scanner/Ballot Counter Seal #
each party.	and initial. (There is no field for this item on the Ballot Box Seal Log).
There is a separate	Prepare Ballot Transfer Bag for transport. Add a Seal to the closure zipper.
Ballot Box Seal Log	Update the Ballot Box Seal Log with the Ballot Transfer Bag Seal # and initial.
for each party.	
	Complete Ballot Box Seal Log.
	Complete Verity Reconciliation Log for Democratic Primary Voters and Ballots
	Complete Statement of Compensation and Oaths Form
	Double-check that all forms are signed, dated, and have correct poll location.
	Put forms in correct envelopes
	Envelope 3 – Pink is YOUR envelope to keep with backup information
	Put all other envelopes in the Election Kit (aka pizza box)
	Return Election Kit with Democratic Party forms & envelopes to Courthouse.
Shared with R Judge	Disassemble & put poll pad in case.
	Return poll pad(s), Scanner/Ballot Counter, ballots in sealed ballot transfer bag
	to Courthouse
	to Courthouse

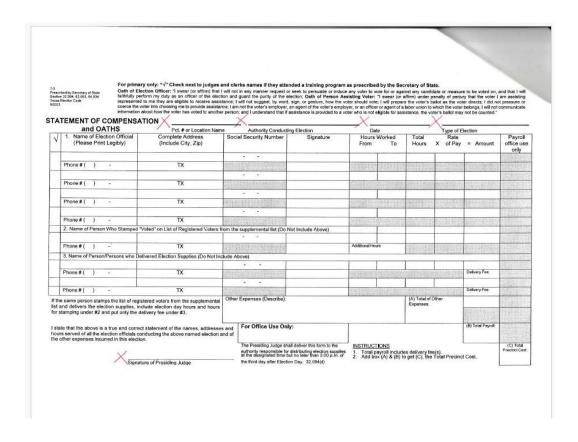
Statement of Compensation and Oaths

D Judge will administer oath and check-in D workers on this form.

The R Judge will have their own SEPARATE Statement of Compensation and Oaths form.

Oath can be administered to all workers (R &D) at the same time.

Before Polls Open - Begin	Administer Oath to Democratic Election Workers
	Fill out PCT # (1A, 1B, 1C, 4E)
	Authority Conducting Election: Van Zandt County Clerk
	Date: Election Date
	Type of Election: Democratic Party Primary
	Check-in Workers (Name, SS#, Signature, Time-in)
After Polls Close - Complete	Check-out Workers (Time-out)
	Sign Form
	Put Original Form (top sheets) in Envelope 2 (Yellow)
	Put Copy of Form (bottom sheet) in Envelope 3 (Pink). The Pink
	envelope contents are YOUR copy as a backup.




Verity Reconciliation Log

This form provides a reconciliation between the number of **Democratic Party** voters, Democratic Party ballots, and Democratic Party ballots scanned, spoiled, and issued as provisional.

The Poll Pad will have a count of voters requesting Democratic ballots and Republican ballots.

Before Polls Open - Begin	Fill out Election Name: Democratic Primary 2024
	Date: Election Day
	Polling Place Location: Pct #, Name of Location
	Preparer's Initials:
	Open Polls: Scan Open Poll Report # of ballots (should be 0)
After Polls Close - Complete	Close Polls: Scan End of Day Ballot County for Democratic
	ballots (number of Democratic ballots scanned)
	Number of Democratic Voters checked in (from Poll Pad)
	Total Unscanned ballots (spoiled, provisional, damaged)
	Sign and date form
	Put Form in Main Envelope



Ballot Box Seal Log

This form documents the transfer of the ballot box and scanner/ballot counter to and from the poll location.

Before Polls Open - Begin	Verify Polling Place Name
Before Folis Open Begin	
	Date: Election Day
	Verify seals on the ballot box against the Ballot Box Seal Log.
	Initial each verified entry.
After Polls Close - Complete	Prepare the ballot box for transfer. Attach a seal to the
	closure/zipper
There is not a separate seal for	Update the Ballot Box Seal Log with the ballot box seal #. Date
each party; each party completes a	& initial entry.
Ballot Box Seal Log	
	Prepare the scanner/ballot counter for transfer. Attach a seal to
	the handle.
	Update the Ballot Box Seal Log with the scanner/ballot counter
	seal #. Write it on the top of the form, add date, & initial; there
	is not a field for it on the Ballot Box Seal Log.
	Sign and have a witness sign.
	Put Form in Envelope 2 - Yellow

Polling Place Name:			
Election Date:			
		Seal Information	
placed the seal on the o is kept by the Administ those changes are docu fourth seal is applied to transferred to the centr	door, are recorded rative Offices. If sea umented here. The the secure ballot al counting station	on this form. A record of ils are replaced by the pol back of the form may be	umbers, and initials of the technician who he seal numbers assigned to each location ing place judge during normal operation, used to document additional information. ots are removed from the ballot box and 19.
Ballot Box Seal – Fro Initial Seal Number	ont Door	Date applied	Installer initials
micial Jeal Number		раск аррлец	matanet millers
	Rep	lacement seal(s) (if appli	cable)
Replacement Seal #	Date Replaced	Reason	Presiding Judge initial
Ballot Box Seal – Re Initial Seal Number	ar Door		Installer initials
Initial Seal Number		Date applied	installer initials
	Ren	llacement seal(s) (if appl	cable)
Replacement Seal #	Date Replaced		Presiding Judge initia
Ballot Box Seal – En	nergency Ballot	Slot	
Initial Seal Number		Date applied	Installer initials
		1	
	***************************************	lacement seal(s) (if appl	icable) Presiding Judge initia
Replacement Seal #	Date Replaced	Keason	Presiding Judge Initia
	-		
Secure Ballot Trans	fer Bag (applied	by polling place judge)	
Initial Seal Number		Date applied	Presiding Judge initials
			form below and deliver it to the counting ection official shall retain a copy of the

Ballot & Seal Certificate - Scan, Print, and Duo Standalone

This form documents the transfer of the scanner/ballot counter, printer ballot control device, and the Duo Standalone to and from the poll location.

Before Polls Open - Begin	Verify Polling Place Name
	Verify Scan, Print, and Duo Standalone serial numbers against
	the Ballot & Seal Certificate serial numbers. Initial each verified
	entry.
	Verify vDrive Scan, Print, and Duo Standalone seal numbers
	against the Ballot & Seal Certificate vDrive seal numbers.
	Initial each verified entry.
After Polls Close - Complete	Update the Number of Ballots Cast with the numbers from the
	Scanner/Ballot Counter paper tape. Initial the entry.
	For primaries, list total number cast, Republican votes cast,
	Democratic Party votes cast.
	For general elections, list total number cast.
	Sign and have a witness sign.
	Put Form in Envelope 2 - Yellow

Ballot & Seal Certificate - Scan, Print, and Duo Standalone A copy of the Ballot & Seal Certificate accompanies the vDrive and the voting device from the warehouse to the polling place and then to the counting station. Polling Place Name: Scan Serial Number: **Print Serial Number:** Duo Standalone Serial Number: Seal Information The vDrive compartment of the voting device was secured with a numbered seal. This seal number, and initials of the technician who placed the seal on the door, are recorded on this form. A record of the seal numbers assigned to each location is kept by the Administrative Offices. The seal number placed on the <u>Scan</u> prior to the election to detect unauthorized opening of the vDrive compartment was vDrive Seal Number (SCAN): Installer's Initials: The seal number placed on the $\underline{\textbf{Print}}$ prior to the election to detect unauthorized opening of the vDrive vDrive Seal Number (PRINT): Installer's Initials: The seal number placed on the **<u>Duo Standalone</u>** prior to the election to detect unauthorized opening of the vDrive Seal Number (DUO STANDALONE): Installer's Initials: **Ballot Information** We, the undersigned election officials, do hereby certify that the voting device was transferred to the counting station, and the above is a true and correct list of the seals used. The number of ballots cast on the <u>Scan</u>, read from the Scan tape and/or ballot count, was as follows: Number of Ballots Cast (SCAN): On completing this certificate, the presiding official shall place the original in the device prior to transport to the counting station. The presiding official shall retain a copy of the certificate and preserve it for the mandated period for preserving the precinct election records. Signature of Presiding Official Signature of Alternate Official

Notification of Total Number of Voters

This form is posted and updated periodically with the number of Democratic Party voters.

Before Polls Open - Begin	Post notice on entrance to polling location
After Polls Open - Update	Periodically update notice with number of Democratic Party
	voters
After Polls Close - Complete	Sign form
	Put Form in Envelope 2 - Yellow

7-24
Prescribed by Secretary of State
Section 61.007(c), Texas Secretary of State
0/2022

NOTICE OF TOTAL NUMBER OF VOTERS WHO HAVE VOTED (AVISO DEL NUMBERO DE VOTANTES QUE HAN VOTADO)

	(Number of Voters) (Número de Votantes)
9:30 a.m.	8
11:30 a.m.	9
1:30 p.m.	6 <u>-</u> 34
3:30 p.m.	\$2 00.000.000.000.000.000.000.000.000.000
5:30 p.m.	8
	Signature of Presiding Judge (Firma del Juez Presidente)

NOTE TO PRESIDING JUDGE:

The total number of voters as shown on the poll list shall be posted at the times listed. The notice shall remain posted until the polls close. Return this form in envelope number 2 to the general custodian of the election records.

Register of Spoiled Ballots, Spoiled Register Log

The Register of Spoiled Ballots and Spoiled Ballot Log is a list of spoiled **Democratic Party** ballots. If someone requests a Democratic ballot but really wanted a Republican ballot: spoil the Democratic ballot, but add a notation that the voter switched to a Republican ballot. Put the poll pad ticket for this voter into the spoiled ballot envelope.


When needed - Begin	
Register of Spoiled Ballots	Fill out Type of Election: Democratic Primary 2024
	Date: Election Day
	Polling Place Location: Pct #, Name of Location
	Authority Conducting: VZC County Clerk
Spoiled Ballot Log	Fill out Election Name: Democratic Primary 2024
	Voting Type: Election Day & date
	Polling Place Name: Name plus Pct #
	Page Count
For each spoiled ballot	Fill out: Register of Spoiled Ballots entry: Spoiled ballot #,
	Name of Voter, who spoiled it, Other
	Fill out Spoiled Ballot Log entry: date, time, spoiled by initials,
	reason, check paper or electronic (Duo), check Replacement
	Ballot or Replacement Blank Paper (Duo).
	Put spoiled ballot in Gold Envelope Spoiled Ballots
	Put poll pad ticket in Gold Envelope Spoiled Ballots if it is a
	change from Democratic to Republican Party
After Polls Close - Complete	Sign and date form
	Put Form in Gold Envelope Spoiled Ballots

	Type of Election	Poline	Location #				Spoiled Ballot Log	page o	f		-
-93 rescribed by Secretary of State lection 64,007, Texas Election Code	1000 Sept. 20	0.000000		all ages and a second	Election Name	:	and the second s	Voting Type	e (Early Voting a	r Election Day):	
12023	Date of Election	Authori	ity Conducting	the Election	Polling Place I						
REG	STER OF SPOILED BA	LLOTS					er and electronic). <u>Check all boxes that apply</u> . If more the spoiled, check Paper .			oter, record each inst	ance separate
Ballot Serial Number	Name of Voter	Spoiled by Voter	Spoiled by Election Worker	Other (Ballit wouldn't scen, or other acresistative error)	If a new p	reprinted ball	delectronically on the device (Duo, Touch Writer, or Touch llot was issued, or a new access code was issued/electro allot paper (Duo/Touch Writer) was issued to the voter,	nic ballot was activa	ted, check Repli		cess Code
					Date/Time	Spoiled By (Initials)	Reason	Paper (check if yes)	Electronic (check if yes)	Replacement Ballot or Access Code Issued/Activated (check if yes)	Replaceme Blank Pap Provided (check if ye
							,				

List of Provisional Voters Log

The List of Provisional Voters Log is a list of provisional **Democratic Party** ballots cast.

When needed - Begin	Fill out Type of Election: Democratic Primary 2024
	Date: Election Day
	Polling Place Location: Pct #, Name of Location
	Authority Conducting: VZC County Clerk
For each provisional ballot	Fill out: Name of Voter
	Put completed provisional ballot and printer receipt, signed by voter, into White Envelope – Envelope for Provisional Ballot
	Affidavit Envelopes
	Amadvic Envelopes
After Polls Close - Complete	Sign and date form
	Put Form in White Envelope Provisional Ballots



Provisional Ballot – Affidavit of Provisional Voter

This is located on the green provisional envelope.

Election Judge	Fill out Type of Election: Democratic Primary 2024
	Precinct #: (1A, 1B, 4E) where voting
	Precinct #: where voter is registered (if known)
	Date: Election Day
	Authority Conducting: VZC County Clerk
Voter	Fill out: Name, address, DOB, TXDL#, SS#, US Citizen checkbox,
	& signature
Voter	Sign receipt from printer for provisional ballot
Election Judge	Verify affidavit is signed.
Election Judge	Give voter Notice to Provisional Voter (Form 9-1).
Election Judge	If voter did not present acceptable Id/reasonable impediment
	also give voter Notice to Provisional Voter with Unacceptable ID
	(Form 9-2)

9-5, 9/2023 Prescribed by Secretary of State Election Code Sec. 63,011	Type of Election / Tipo de Elección	Precinct Number/Polling Loc Núm, de Precinto-lugar de w		Precinct Number where reg Nüm, de Precinto-inscrito pr		Date of Election / Fed	ha de la Elección	Authority Conducting Election / Autoridad Administrando la Elección
Affidavit of	f Provisional \	Voter (Decla	ración J	urada de Vot	ante Provis	ional) (Ball	ot numbe	er if using DRE)
TO BE COMPLETED BY V subdivision, have not been by a final judgment of a co understand that it is a felon en esta subdivisión política y soy el autor de un delito grav legalización de un testament	OTER: I am a registered voter of the finally convicted of a felony or if a tour write vercising probate jurisdiction to yof the 2 nd degree to vote in an ele en el precinto en cual estoy intentan re, he cumplido toda mi condena incle	nis political subdivision and felon, I have completed all to be totally mentally incap ction for which I know I am do a votar y aún no he votac usive el período de encarcel mente o parcialmente incap	l in the precinct of my punishm excitated or par not eligible un lo en esta elecc amiento, la liber acitado sin el de	in which I'm attempting ent including any term of tially mentally incapacits eas I am convicted of an ón (en persona o por com tad condicional, la Ibertac recho de votar. Enfiendo	to vote and have not incarceration, parole tied without the right attempt, in which eve eo). Soy residente de i supervisada, la liberta que dar información fa	already voted in this , supervision, period to vote. I understan int it is a state jail fek ista subdivisión polític id vigilada, o he sido i	election (either of probation, or d that giving fall ony, PARA QUE a, no he sido del ndultado, No me	in person or by mail), I am a resident of this political. I have been pardionad. I have not been determined se information under oath is a misdemenanc, and I EL VOTANTE LO ULLINE: Estay insortio come value I EL VOTANTE LO ULLINE: Estay insortio come votante intribizamente declarado culpable de un cisto grave o si alternativamente declarado culpable de un cisto grave de si alternativamente declarado culpable de un cisto grave de si alternativamente declarado culpable de un cisto grave de si alternativamente declarado culpable de un cisto grave de si alternativamente declarado culpable de un cisto grave de si alternativamente declarado culpable de un cisto grave de si alternativamente declarado culpable de un cisto grave de si alternativamente declarado culpable de un cisto grave de si alternativamente declarado culpable de un cisto grave de si alternativamente declarado culpable de un cisto grave de si alternat
Last Name (Include Suffix	if any) / Apellido usual (Incluir sufij	osilohay) Fi	rst Name / Su	nombre de pila	Middle Nam tiene)	e (if any) / Segundo	nombre (si	Former Name / Nombre anterior
							Gender: (Opti	ional) / Sexo (Optativo) Fermale (Mujer)
Mailing Address: City, Si entregarle correspondencia	tate, and ZIP if mail cannot be d a a su domicijo),	elivered to your resident	e address,/[lirección postal: Ciudad,	Estado y Código Pos	stal (si es imposible		:: Month, Day, Year cimiento: mes, día, año
(Número de su Licencia de	TX Personal I.D, No, (Issued by De Conducir de Texas o de su Cédu ento de Seguridad Publica de		License or T Licencia de C	ity No. (last 4 digits re X Personal I.D. Number conducir de Texas ni Ce Itimos 4 números de su) / Número de Seguro dúla de Identidad Per	Social. (Si no tiene	TX Pers Yo no te	tot been issued a TX Driver's License Number, tonal I.D. Number or a Social Security Number, ongo una Licencia de Conducir de Texas, Cedula idad Personal de Texas ni un Número de Seguro
	ARE YOU A UNITED STATES CIT io: Soy cludadano/a de los Estados		5 N	° 🗆	lignature of Voter / I	Firma del votante	10	

Notice to Provisional Voter

Election Judge (if voter did not	Fill out Form 9-2, Notice to Voter with Unacceptable ID/No
present acceptable id)	Reasonable Impediment
	Fill out: Six days from election (March 5 + 6) = March 11
	County: Van Zandt
	Voter Last Name, First Name, VUID if known
	Pct # (1A, 1B, 4E)
Election Judge	Give Forms 9-1 & 9-2 to voter
Election Judge – All Provisional	Give Form 9-1 to voter
Voters	

Form 9-1 - ALL Provisional Voters

Prescribed by Secretary of State Section 65.059. Texas Election Code

Notice to Provisional Voter

A determination whether your ballot will be counted will be made by the early voting ballot board after the election. A notice will be mailed to you within 30 days of the election at the address you provided on your affidavit to vote a provisional ballot indicating either (1) that your ballot was counted or (2) if it was not counted, the reason your ballot was not counted.

Your affidavit will be retained by the voter registrar who will use the information on the affidavit to update your voter registration information or if you are not a registered voter, the affidavit will be submitted to the voter registrar as a new voter registration application.

If you have any questions, call the Secretary of State's Office toll free 1-800-252-VOTE(8683).

Notificación al Votante Provisional

La junta de votación temprana tomará una determinación, después de la elección, sobre si su boleta se contará o no. Dentro de 30 días después de la elección, se le enviará una notificación a la dirección que usted proporcionó en su declaración jurada para votar en una boleta provisional. En dicha notificación se indicará si (1) su boleta se contó o (2) si no se contó y la razón por la cual no se contó.

El registrador de votantes guardará su declaración jurada y él usará la información de la misma para actualizar la información de su registro electoral o, si usted no estuviera inscrito como votante, la declaración jurada se le entregará al registrador de votantes como una nueva solicitud de registro electoral

Si tiene alguna pregunta, llame gratis a la oficina del Secretario de Estado al 1-800-252-VOTE(8683).

Form 9-2 - Provisional Voters Without Acceptable ID/Reasonable Impediment

NOTICE TO PROVISIONAL VOTER

(For provisional voter that did not (1) present an ad e form of photo ID and (2) complete a reasonable impediment declaration)

A determination whether your ballot will be counted will be made by the early voting ballot board after the election. A notice will be mailed to you within 30 days of the election at the address you provided on your affidavit to vote a provisional ballot indicating either (1) that your ballot was counted or (2) if it was not counted, the reason your ballot was not counted.

If you are voting in the correct precinct, in order to have your provisional ballot accepted, you will be required to visit your local country votor registrar's office (information below) within gird year of the date of the election to other present one of the below forms of apposit DO RI you on the possess and cannot reasonable yob otals one of the below forms of appositing IDO RI votor into or of the temporary forms addressed below (e.g., religious objection or natural disaster exemption) in the presente of the country votor registrar OR submit the paperwork required to obtain a present end of the registrar OR submit the paperwork required to obtain a your present one of the acceptable forms of protos (entirely to king this notice with you to the country votor registrar at the time your present your acceptable forms of protos (entirely referred to the country votor registrar at the time your present your acceptable forms of protos (entirely referred to the country votor registrar at the time your present your acceptable forms of protos (entirely referred to the country votor registrar at the time your present your acceptable forms of protos (entirely referred to the country votor registrar at the time your present your acceptable forms of protos (entirely referred to the country votor registrar at the time your present your acceptable forms of protos (or Recombine Protectation and present one of the below from of apporting ID.

acceptable forms of photo ID, execute your Reasonable Impediment Declaration and present one of the below forms of supporting ID, or execute your temporary affidavit or provide your paperwork for your permanent exemption); however, taking this notice is not a

requirement.

Acceptable Forms of Photo Identification

Texas Driver's Likewise issued by the Department of Public Safety (DPS)

Texas Section Identification Certificate issued by DPS;

Texas Personal Identification Carl Sassed by DPS;

Texas Handgum License Issued by DPS;

United States Military Identification Carl Containing the person's photograph;
United States Distinguish Certificate containing the person's photograph; or

United States Passport (book or card). *if you do not have another acceptable form of photo identification you may apply for a free Election identification Certificate at your local Texas Department of Public Safety office. With the exception of the U.S. citizenship certificate, the identification must be current or, for voters aged 18-69 years, have expired no more than 4 years before being presented for voter qualification at the polling place. A person 70 years of age or older may use a form of identification listed above that has expired if the identification is otherwise valid.

Reasonable Impediment Declaration: If you do not possess one of the forms of acceptable photo identification listed above, and cannot reasonably obtain such identification, you may execute a Reasonable Impediment Declaration and present a copy or original of one of resonance you want soon recommendancy you may exercise an executional important successful on the preferral copy of profession of one of the following supporting documents. (I) a government document that shows you rame and an address, including your voter registration certificate; (2) correct utility bill. (3) bank statement; (4) government check; (5) paycheck; or (5) (a) a certified domestic from a U.S. state or territorial) with certificate or (b) a document continuing birth admissible in a court of law which establishes your identity (which may include a foreign birth document).

The address on an acceptable photo identification or a supporting document does not have to match your address on the list of

PERMANENT EXEMPTION

During the cure period, voters with a disability may apply with the country voter registers for a <u>permanent exemption</u> to preventing an acceptable photo identification or following the Reasonable inspediment bedraration procedure in the country. The application must contain written documentation from either blu S. Social Security Administration evidencing the applicant's disability, or from the U.S. Contain water of Voccement data in other one of voccement and one of the properties of Voccement data in other one of voccement data in other one of voccement data in other other of voccement data is sufficient or other ot

TIMPORARY EXEMPTION

During the cure period, a voter may apply for a temporary exemption at the county voter registrar's office for voters who have a consistent religious objection to being photographed OR who do not present an acceptable form of photo identification listed above or follow the Reasonable Impediment Declaration procedure because of certain natural disasters as declared by the President of the United States or the Texas Governor.

	County Voter Registrar's Office
	(Insert Address of Vater Registrar's office here)
(insert Map to Voter Registror's office here.)	
	Completed by Polling Place Official:
	Completed by Polling Place Official: Voter's Last Name:
	Voter's Last Name:

Provisional Ballot – To Be Completed by Election Judge

This is located on the green provisional envelope.


Election Judge Verify/Complete	Fill out Type of Election: Democratic Primary 2024
(see Affidavit of Provisional Voter	Precinct #: (1A, 1B, 4E) where voting
Form)	
	Precinct #: where voter is registered (if known)
	Date: Election Day
	Authority Conducting: VZC County Clerk
Election Judge	Fill out: Checkbox for acceptable form of ID
	Reason for voting provisionally
	If OTHER, state why DO NOT LEAVE BLANK
	Date
	Sign
Election Judge	Put completed provisional ballot affidavit in White Envelope –
	Envelope for Provisional Ballot Affidavit Envelopes
Election Judge	Put signed printer receipt for provisional ballot in White
	Envelope – Envelope for Provisional Ballot Affidavit Envelopes

	PRESENTED ACCEPTABLE FORM OF IDENTIFIC NTIFICATION AND EXECUTED A REASONABLE	
	☐ Yes ☐ No	
REASO	ON FOR VOTING PROVISIONALLY	
1	Failed to present acceptable form of phot form of identification with an executed Re Declaration, or voter registration certifical	asonable Impediment
2		
3.	Voter not on list, registered in another pre	
4	Voter on list of people who voted early by surrendered mail ballot, presented a Notic presented Notice of Surrendered Ballot.	
5.	Voting after 7:00 p.m. due to court order.	
6.	Voter on list, but registered residence ad	
		subdivision.
7	Registered at Department of Public Safet Where:	y (DPS): When:
	Other:	(Please explain)
8.		
8		

Oath of Assistance

If a Democratic Party voter requires assistance from a non-election worker, administer the oath of assistance to the helper, have the helper enter their signature, name, address, relationship to voter, and whether or not they are being compensated.

When needed - Begin	Fill out Type of Election: Democratic Primary 2024
	Date: Election Day
	Polling Place Location: Pct #, Name of Location
	Authority Conducting: VZC County Clerk
For each voter being assisted	Perform Oath of Assistance
	Require assistant to fill out their name, signature, address, relationship to voter, and whether or not they are being compensated
_	
After Polls Close - Complete	Sign and date form
	Put Form in Envelope 2 Yellow



Register of Surrendered Ballots by Mail

The Register of Surrendered Ballots by Mail is a list of surrendered vote-by-mail **Democratic Party** ballots.

When needed - Begin	Fill out Type of Election: Democratic Primary 2024
	Date: Election Day
	Polling Place Location: Pct #, Name of Location
	Authority Conducting: VZC County Clerk
For each surrendered ballot	Fill out: Name of Voter, Date, Ballot Serial Number
	Provide Cancel Ballot Form to voter to complete.
	See Request to Cancel Ballot by Mail – Poll Location – Section
	#2
After Polls Close - Complete	Sign and date form
	Put Register of Surrendered Ballots by Mail in Gold Envelope –
	Envelope for Requests and Canceled Ballots

7-54 Prescribed by Secretary of State	Type of Election	Polling Location #
Sections 66.026, 66.051(b), 84.032(d-1), 85.071 Texas Election Code 09/2023	Date of Election	Authority Conducting the Election

REGISTER OF SURRENDERED BALLOTS BY MAIL

Date Ballot by Mail was		Ballot Serial Number		
Surrendered	Name of Voter	(Not Ballot Style)		
		20		
		<u> </u>		
	-			
10.				
		1		

The voter may surrender his or her official Ballot by Mail at the polling place and receive a regular ballot once the voter has completed the Request to Cancel A Ballot by Mail for Use in the Polling Place.

This form shall be used for Early Voting or Election Day.

Request to Cancel Ballot by Mail – Poll Location

If a voter would like to cancel their Democratic Party vote by mail ballot (VBM), the voter must fill out the top part of this form. The election judge completes the form.

Voter	Fill out top section with name, VUID#, election name	
	(Democratic Primary), date, signature	
Voter – either Section 2 OR	2 nd Section - VBM ballot to surrender	
Voter – Section 3	3 rd Section – Does not have VBM ballot to surrender	
Election Judge	Fill out voter name, VUID#, date, Pct # (1A, 1B, 4E), judge's name and judge's signature	
Election Judge	If voter surrendered ballot or qualified for section 2 , voter votes a normal ballot. If voter now wants a Republican ballot be sure to note that on the cancel request.	
Election Judge	If voter did not surrender the VBM ballot, voter must vote provisionally . If voter now wants a Republican ballot be sure to note that on the cancel request.	
	Put Request to Cancel Form in Gold Envelope – Envelope for Requests and Canceled Ballots	
	Put poll pad ticket in Gold Envelope – Envelope for Requests and Canceled Ballots if it is a change from Democratic to Republican Party	

84,032 (b)	I. a qualified v	oter for the
_ >	l,, a qualified v (printed name of voter)	(name of election)
This Section Must Be Completed by Every Voter	Election to be held on / (day) / (year) Mail or Federal Post Card Application be cancelled.	request that my Application for Ballot by
(78)	VUID (required)	Signature of Voter
	To be Completed at an Early Voting or E	lection Day Polling Place
84.032 (d)	Statement: I am surrendering my ballot by mail, presenting a	70 II II II II II II
Voter Has Mail Ballot, Notice of mproper Delivery or Notice of Surrendered Ballot	A Notice of Surrendered Ballot to an election offithat my Application for a Ballot by Mail or Federathis election.	
Vol Ball Improj		Signature of Voter
63,011	Statement:	Signature of Voter
63,011 (a-1)	Statement: I do not have possession of my mailed ballot or surrendered Ballot at the time I offered to vote. by Mail or Federal Post Card Application and vogiven a Provisional Ballot.	a Notice of Improper Delivery or a Notice I wish to cancel my Application for a Ball
63,011 (a-1)	I do not have possession of my mailed ballot or Surrendered Ballot at the time I offered to vote. by Mail or Federal Post Card Application and vo given a Provisional Ballot.	a Notice of Improper Delivery or a Notice I wish to cancel my Application for a Ballo
Noter Does Not Have Mail Ballot By Surrendered Ballot	I do not have possession of my mailed ballot or Surrendered Ballot at the time I offered to vote. by Mail or Federal Post Card Application and vo given a Provisional Ballot.	a Notice of Improper Delivery or a Notice I wish to cancel my Application for a Balk te in person. I understand that I will be
Noter Does Not Have Mail Ballot By Surrendered Ballot	I do not have possession of my mailed ballot or surrendered Ballot at the time I offered to vote. by Mail or Federal Post Card Application and vogiven a Provisional Ballot.	a Notice of Improper Delivery or a Notice I wish to cancel my Application for a Ballite in person. I understand that I will be
Noter Does Not Have Mail Ballot Have Mail Ballot Tion Surrendered Ballot Cotter Delivery or Notice of Surrendered Ballot	I do not have possession of my mailed ballot or surrendered Ballot at the time I offered to vote. by Mail or Federal Post Card Application and vogiven a Provisional Ballot.	a Notice of Improper Delivery or a Notice I wish to cancel my Application for a Ball te in person. I understand that I will be Signature of Voter
Voter Does Not Notice of Improper (1) (2) (3) (3) (1) (1) (2) (3) (3) (4) (4) (4) (4) (4) (4) (4) (4) (4) (4	I do not have possession of my mailed ballot or surrendered Ballot at the time I offered to vote. by Mail or Federal Post Card Application and vogiven a Provisional Ballot.	a Notice of Improper Delivery or a Notice I wish to cancel my Application for a Ballite in person. I understand that I will be
63.011 63.011 hove well Ballot to Have Wall Ballot to Have Wall Ballot hotoco Notice of United Notice of N	I do not have possession of my mailed ballot or Surrendered Ballot at the time I offered to vote. by Mail or Federal Post Card Application and vo given a Provisional Ballot. tion to be completed by Election Official. Voter	A Notice of Improper Delivery or a Notice I wish to cancel my Application for a Ball te in person. I understand that I will be Signature of Voter VUID Number